

## Why use fast response programmable power supplies in automotive testing?

In this paper, which is intended for electronics engineers and designers working with power systems, David Buck, Product Manager, explains why the automotive industry is looking for fast response programmable power supplies for testing.

References

www.emea.lambda.tdk.com/programmable www.emea.lambda.tdk.com/genesysplus



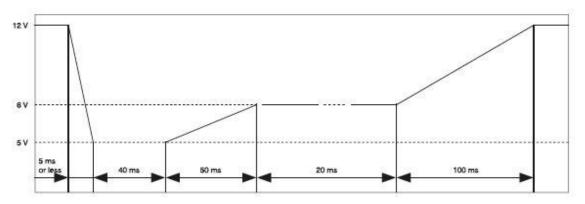
# Why use fast response programmable power supplies in automotive testing?

David Buck, Product Manager, TDK-Lambda

The market size for global automotive electronics manufacturing was valued at USD 217.86 billion for 2020<sup>1</sup>. Despite supply chain issues and uncertain markets, it is anticipated to register a CAGR (Compound Annual Growth Rate) of 8% for several more years. In addition to the deployment and design of electric and hybrid vehicles, improved fuel economy and increased safety are being mandated by governments and consumers. This includes speed restrictions, automated braking, lane changing sensors, alcohol interlocks, cameras, and even remote vehicle shutdown features.

#### **Testing automotive electronics**

Electronic components, systems, and software need extensive simulation and testing during vehicle development and production for which carmakers use ISO (International Organisation for Standardisation) standards ISO 16750-2 and ISO 7637-2. These have been developed to ensure that automotive systems will continue to operate through several scenarios, including transient voltages, without loss of function or damage. High voltage surges of greater than 100V with very short durations of 0.15 to 2ms are now included in these standards. Designers must, therefore, consider multiple situations, including a vehicle starting at a very low temperature (cold crank), batteries being removed while the alternator is still running (load dump) and jump-starting vehicles with a flat battery or batteries.





<sup>&</sup>lt;sup>1</sup> Grand View Research. Automotive Electronics Market Size, Share & Trends Analysis Report By Component (Electronic Control Unit, Sensors, Current Carrying Devices), By Application, By Sales Channel, By Region, And Segment Forecasts, 2021 – 2028 <u>https://www.grandviewresearch.com/industry-analysis/automotive-electronics-industry</u>



#### Increasing manufacturing capacity

From a manufacturing perspective, to increase the output of a process to cope with additional demands, either more machines must be installed in the factory, or *faster* machines capable of building more parts per day. Often factory floor space is at a premium and capital expenditures may be restricted.

The same applies to automated test equipment. In normal use, the electronics in automotive applications are powered by automotive batteries and alternators. During the production test stages though, programmable DC power supplies operating from an AC mains source are required. These mimic the battery voltage fluctuations experienced in both normal driving conditions and extreme environments during highly automated computer-controlled testing. If test routines can be shortened, more parts can be tested without adding extra capacity.

#### Reducing test times with fast response programmable power supplies

Programmable power supplies with faster up and down response times offer automotive part manufacturers the ability to shorten test times and allow more realistic test routines. This can enhance vehicle reliability as parts can be more thoroughly evaluated during their design and development stages.

Hardware in the loop (HIL) enables automotive designers to run complex simulations to validate their designs, particularly with the increasing amount of software being deployed. Engine management systems and other electronic control units can benefit from HIL as testing can be performed without installing it in a vehicle. The systems and units react to the software in the same manner that they would if physically connected to an engine. Thousands of tests and subsequent modifications can be run quickly and at a lower cost without risk to a test vehicle. The faster a programmable power supply can change its voltage, or current setting, the more tests are performed per hour.

#### What limits a programmable power supply's up and down speeds?

An AC to DC power supply has two main functions. One is to isolate the AC mains input from the DC output to prevent the user from receiving an electrical shock. The second is to provide a filtered, regulated, adjustable DC output. The filtering consists primarily of inductive and capacitive elements (Figure 2), which reduces the output ripple.

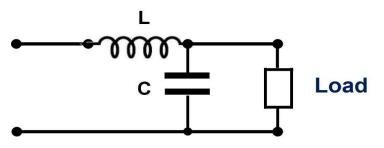


Figure 2: Simple output L/C filter



The larger the output capacitor, the lower the magnitude of the output ripple. The capacitor will take longer to charge and discharge as the output voltage is programmed higher or lower. Unfortunately, this extends the power supply's rise and fall time, which can also impact the response time of the communications interface. Many programmable models have an integral active load to help discharge the output capacitors. However, these circuits have limited power dissipation and may not be intended for frequent activation.

#### Faster programmable power supplies

Manufacturers are producing modified fast response programmable power supplies, primarily developed for the automotive test market. TDK-Lambda's GENESYS+™ series, for example, now has "Fast-Speed" models available. The -F suffix provides very fast transient responses up to 35 times faster than the standard models. Rise and fall times of less than 1ms and 2ms respectively can now be achieved, providing reduced test times for an increased manufacturing capacity. Figure 3 shows a fall time of less than 2ms.

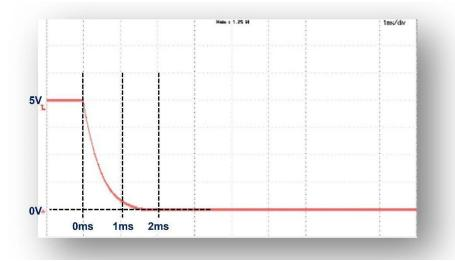


Figure 3: Fall time for a "Fast-Speed" model

Programmable power supplies can be connected in parallel to deliver more power. To ensure that they share the load, an analogue signal is used to communicate between the units. This, too, can significantly degrade the rise and fall times.

TDK-Lambda's GENESYS+<sup>™</sup> series (Figure 4) has a patented digital technology allowing multiple GENESYS+<sup>™</sup> to be paralleled and still achieve a dynamic response and ripple and noise performance comparable to that of a single power supply. A simple parallel data link cable is connected between the units, which automatically configures and sets their parameters accordingly. Systems up to 60kW can be configured.





Figure 4: GENESYS+™ programmable power supply

### Conclusion

In summary, with automotive electronic CAGRs continuing for several years, faster automated test equipment will be required. With manufacturers of programmable power supplies developing models with faster response times, existing systems may well be updated by replacing slower models with newer, faster versions.



For more information about power supplies from TDK-Lambda, please visit:

www.emea.lambda.tdk.com/programmable www.emea.lambda.tdk.com/genesysplus

You may also contact the author with any questions or comments at: <u>tlu.powersolutions@tdk.com</u>



TDK-Lambda UK Ltd Kingsley Avenue Ilfracombe Devon EX34 8ES UK +44 (0)1271 856600 tlu.powersolutions@tdk.com www.emea.lambda.tdk.com/uk