GENESYS™ 2.7/3.4kW EN61000 DATA

APPD	CHK	DWG
Ganci	ASAF. A	PAVEL G.
22/08/19	22/08/19	22/08/19

INDEX	PAGE
1. Electro-Static Discharge Test EN61000-4-2	R-1
2. Radiated Susceptibility Test EN61000-4-3	R-2
3. Electrical Fast Transient Burst Test EN61000-4-4	.R-3
4. Surge Test EN61000-4-5	. R-4
5. Conducted Susceptibility Test EN61000-4-6	. R-5
6. Immunity to Magnetic Field Test EN61000-4-8	R-6
7. Voltage Dips and Short Interruption Test EN61000-4-11	R-7

The above data is typical value.

The values are considered to be actual capability data.

1-2 List of equipment used

	EQUIPMENT USED	MANUFACTURER	MODEL No.
1	ESD generator	Schloder	SESD 30000
2	Resistors for ESD test 470kΩ x 2	Hermon Labs	R470 x 2
3	Coupling Plane Vertical	Hermon Labs	CPV-2
4	Antenna, Log Periodic	Electro-Metric	LPA 25/30
5	Antenna, Biconical	A.H. Systems Inc.	SAS-200/543
6	Generator Swept Signal	HP	83640B
7	Attenuator	Midwest Microwave	0793-20-NN-07
8	Coupler coaxial bi-directional	Narda	3022
9	HygroThermometer	Delta TRAK	13301
10	Horn Antenna	GTE Sylvania	AN-10E
11	Directional Coupler High Power	WERLATONE	C 3910
12	Cable 40GHz, K/K-type	UtiFLEX	MICROCOAX
13	RF cable, 18 GHz, N-N	Huber-Suhner	SF118A/11N
14	Laser Probe Interface	Amplifier Research	FI7000
15	Load Termination	Amphenol	R404051
16	Broadband Amplifier, 80MHz to 1.0GHz, 500W	Rohde&Schwarz	BBA150-BC500
17	Broadband Amplifier, 0.69GHz to 3.2GHz, 200W	Rohde&Schwarz	BBA150-D200
18	Power Meter	Boonton Electronics	4220
19	Coupling Clamp, 100pF	Schaffner Electronic AG	CDN 125
20	EFT Decoupling Network	Hermon Labs	DN-3
21	Surge Impulse Module	Haefely Hipotronics	TW 8
22	EMC Compact Tester	Haefely Hipotronics	AXOS 8
23	Surge Generator	Hermon Labs	CDN-3PH
24	Generator Signal	Marconi Instruments	2023
25	Coupler Directional	WERLATONE	C3653
26	Attenuator 6dB	Hermon Labs	6-150
27	Bulk Current Injection Probe	Fisher Custom Comm.	F-120-9A
28	Multimeter	Fluke	115C
29	Cable, N/N-type, 0.3m	Belden	RG-213/U
30	Cable RF, 3.5m, N type-N type, DC-6.5GHz	Alpha Wire	RG 214/U
31	Coupling-decoupling network, STD 61000-4-6	Hermon Labs	S-T
32	Coupling-decoupling network	Hermon Labs	230-M3
33	Power amplifier	COM-POWER CORP.	ACS-250-100W
34	Generator Audio	HP	200CDR
35	Power Source AC	Elgar	751A
36	SmartWave Switching Amplifier	Elgar	SW5250AE-4
37	Compliance Test System	California Instruments	PACS-3
38	Induction coil according to EN 61000-4-8	Hermon Labs	IC-2
39	Dips Voltagetapped Transformer	EM Test	V4070
40	Commutation Panel for dips generator	Hermon Labs	CPD-1
41	Compact Simulator	EM Test	UCS 500-M4

1. Electrostatic discharge (ESD) (IEC 61000-4-2; EN 61204-3/ IEC 61204-3)

(1) Equipment used:

ESD generator Coupling Plane Vertical

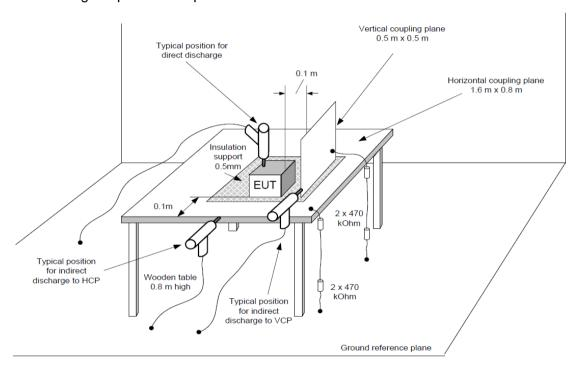
Resistors for ESD tests 470kΩ x 4

(2) Test conditions:

Input voltage: Rated Output voltage: Rated
Output current: 100% Polarity: -,+
Number of tests: 10 Positive/ 10 Pegative Discharge interval: >1 Second

(3) Test setup:

Contact discharge: FG, Case screw Air discharge: Input and Output terminal



(4) Acceptable conditions:

Performance Criteria: B

- 1. Output voltage regulation not to exceed \pm 5% of initial (before test) value during test.
- 2. Output voltage to be within regulation specification after the test.
- 3. Along with 1 and 2, no discharge of fire or smoke, as well as no output failre.

(5) Test result:

Contact discharge		Air discharge	
Discharge	G80-42	Discharge	G80-42
(kV)		(kV)	
2	PASS	2	PASS
4	PASS	4	PASS
		8	PASS

2. Radiated immunity to radio frequency electromagnetic field (IEC 61000-4-3; EN 61204-3/ IEC 61204-3)

(1) Equipment used:

Antenna, Log Periodic Antenna, Biconical Generator Swept Signal

Attenuator

Coupler coaxial bi-directional

HygroThermometer

Horn Antenna

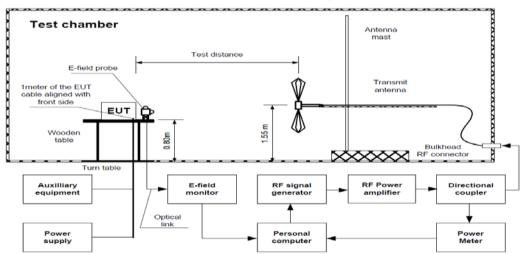
Directional Coupler High Power

RF cable, 18 GHz, N-N x 2 Laser Probe Interface Load Termination Broadband Amplifier, 80MHz to 1.0GHz, 500W Broadband Amplifier, 0.69GHz to 3.2GHz, 200W Power Meter Cable 40GHz, K/K-type

(2) Test conditions and test setup:

Input voltage: Rated Output voltage: Rated
Output current: 100% Amplitude Modulated: 80%,1kHz
Electromagnetic Frequency: 80~2700MHz Ambient temperature: 25°C

Sweep Condition: 1.5 x 10⁻³ Decade/Second, 3.0 Second Hold



(3) Acceptable conditions:

Performance Criteria: A

- 1. Output voltage regulation not to exceed \pm 5% of initial (before test) value during test.
- 2. Output voltage to be within regulation specification after the test.
- 3. Along with 1 and 2, no discharge of fire or smoke, as well as no output failre.

(4) Test Result:

Frequency (GHz)	Radiated Field Strength (Vrms/m)	G80-42
(GLIZ)	Strength (Villis/III)	
0.08-1	10	PASS
1.4-2	3	PASS
2-2.7	1	PASS

3. Eelectrical fast transient/ burst (EFT/B) (IEC 61000-4-4; EN 61204-3/ IEC 61204-3)

(1) Equipment used:

Coupling Clamp, 100pF EFT Decoupling Network HygroThermometer EMC Compact Tester

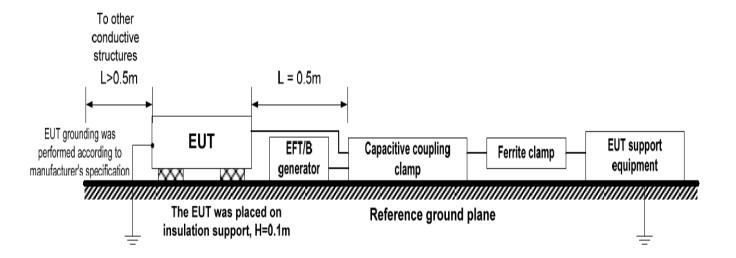
Surge Impulse Module

(2) Test conditions:

Input voltage: Rated Output voltage: Rated Output current: 100% Test time: 1minute Polarity: -,+ Ambient temperature: 25°C

Number of tests: 3 times

(3) Test setup



(4) Acceptable conditions:

Performance Criteria: B

- 1. Output voltage regulation not to exceed ± 5% of initial (before test) value during test.
- 2. Output voltage to be within regulation specification after the test.
- 3. Along with 1 and 2, no discharge of fire or smoke, as well as no output failre.

(5) Test result:

Test Voltage (kV)	Repitition Rate (kHz)	G10-340	G80-42	G600-5.6
2	5	PASS	PASS	PASS
2	100	PASS	PASS	PASS

4. Conducted immunity to voltage surges (IEC 61000-4-5; EN 61204-3/ IEC 61204-3)

(1) Equipment used:

Surge Generator Coupling impedance: Common - 10 Ohm

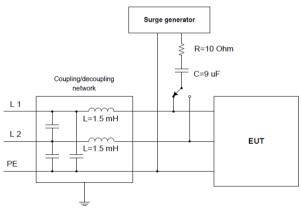
EMC Compact Tester HygroThermometer

Coupling impedance: Common - 10Ω
Coupling capacitance: Common - 9uF
Differential - 18uF

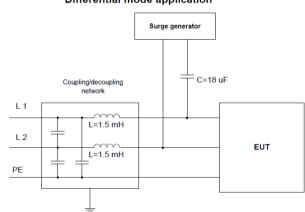
(2) Test conditions and test setup:

Input voltage: Rated Output voltage: Rated
Output current: 100% Number of tests: 5 times
Polarity: -,+ Mode: Common, Differential
Phase: 0°, 90°, 180°, 270° Ambient temperature: 25°C

Common mode application



Differential mode application



(3) Acceptable conditions:

Performance Criteria: B

- 1. Output voltage regulation not to exceed \pm 5% of initial (before test) value during test.
- 2. Output voltage to be within regulation specification after the test.
- 3. Along with 1 and 2, no discharge of fire or smoke, as well as no output failure.

(4) Test Result:

Test Voltage (kV)	G80-42	Test Voltage (kV)	G80-42
Common		Differential	
2.0	PASS	1.0	PASS

5. Conducted immunity to disturbances by radio frequency field (IEC 61000-4-6; EN 61204-3/ IEC 61204-3)

(1) Equipment used:

Generator Signal Coupler Directional Attenuator 6dB Bulk Current Injection Probe

Multimeter

Coupling-decoupling network, STD 61000-4-6

Cable, N/N-type, 0.3m
Cable RF, 3.5m, N type-N type
Coupling-decoupling network
Power amplifier
Load Termination

(2) Test condition:

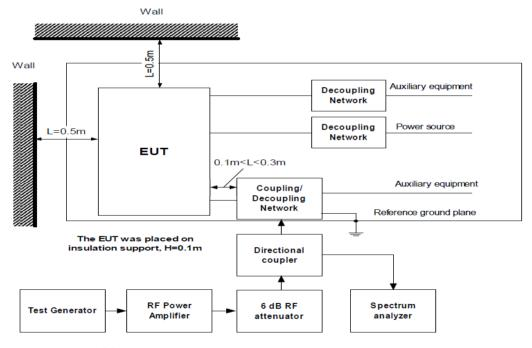
Ambient temperature: 25°C Freq. range: 0.15 ~ 80MHz

Input voltage: Rated Type of modulation: AM 80% @ 1kHz

Output current: 100% DWELL Time: 2.8s

Output voltage: Rated Freq. step: 1% of current freq.

(3) Test setup:



(4) Acceptable conditions:

Performance Criteria: A

- 1. Output voltage regulation not to exceed \pm 5% of initial (before test) value during test.
- 2. Output voltage to be within regulation specification after the test.
- 3. Along with 1 and 2, no discharge of fire or smoke, as well as no output failure.

(5) Test result:

Voltage Level (Vrms)	G10-340	G80-42	G600-5.6	
10	PASS	PASS	PASS	

TDK LAMBDA

6. Radiated immunity to power frequency magnetic field (IEC 61000-4-8; IEC 61204-3)

(1) Equipment used:

Generator Audio Compliance Test System

Power Sourse AC Multimeter

SmartWave Switching Amplifier Induction coil according to EN 61000-4-8

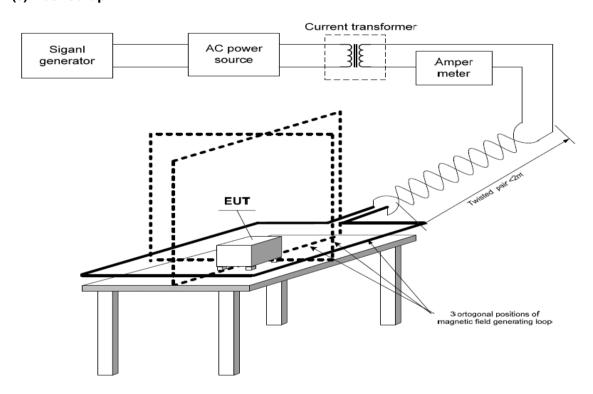
(2) Test Condition:

Input voltage: Rated Duration: 10 min

Output current: 100% Frequency: 50Hz & 60 Hz
Output voltage: Rated Magnetic field strength: 30 A/m

Ambient temperature: 25°C

(3) Test setup:



(4) Acceptable conditions:

Performance Criteria: A

- 1. Output voltage regulation not to exceed \pm 5% of initial (before test) value during test.
- 2. Output voltage to be within regulation specification after the test.
- 3. Along with 1 and 2, no discharge of fire or smoke, as well as no output failre.

(5) Test result:

Position	Strenght of magnetic field (A/m)	G80-42
Vertical	30	PASS
Vertical at 90 ⁰	30	PASS
Horizontal	30	PASS

7. Voltage dips and short interruptions (IEC 61000-4-11; EN 61204-3/ IEC 61204-3)

(1) Equipment used:

HygroThermometer Commutation Panel for dips generator
Multimeter Compact Simulator

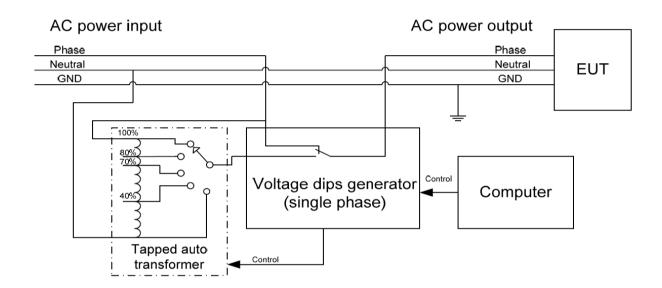
Dips Voltagetapped Transformer

(2) Test Condition:

Input voltage: Rated Number of dips: 3
Output current: 100% Repetition rate: 0.1 Hz

Output voltage: Rated Ambient temperature: 25°C

(3) Test setup:



(4) Acceptable conditions:

Performance Criteria: B, C

- 1. Output voltage to be within output voltage regulation specification after the test.
- 2. No discharge of fire or smoke.

(5) Test Result:

For Phase A, B, C					
Test	DIP	Duration	G80-42		
level [%]	rate [%]	[ms]			
<5	>95	10	PASS	(criteria B)	
<5	>95	20	PASS	(criteria B)	
70	30	10	PASS	(criteria B)	
70	30	500	PASS	(criteria C)	
40	60	100	PASS	(criteria C)	
40	60	200	PASS	(criteria C)	
80	20	5000	PASS	(criteria C)	
<5	>95	5000	PASS	(criteria C)	